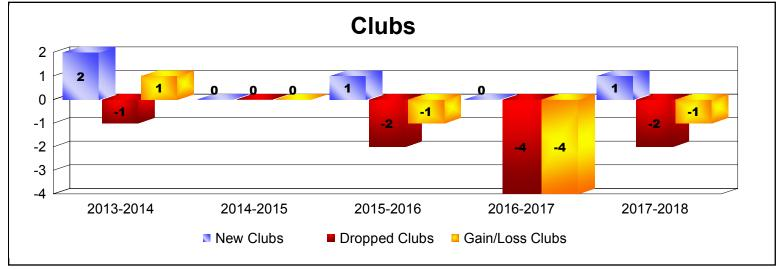
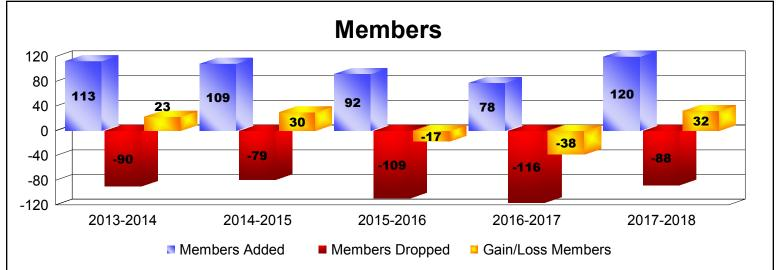
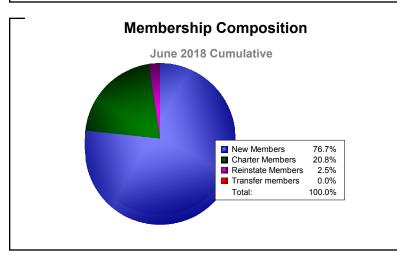
District 119

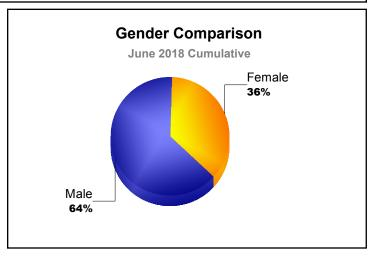
As of June 2018 Cumulative

| Year | New Clubs | Dropped Clubs | Gain/ Loss Clubs | New Members | Charter Members | Reinstate Members | Transfer Members | Total Member Added | Total Members Dropped | Gain/ Loss Members |
|-----------|--------------|------------------|------------------------|----------------|--------------------|----------------------|---------------------|--------------------------|-----------------------------|--------------------------|
| 2013-2014 | 2 | -1 | 1 | 58 | 52 | 2 | 1 | 113 | -90 | 23 |
| 2014-2015 | 0 | 0 | 0 | 101 | 2 | 0 | 6 | 109 | -79 | 30 |
| 2015-2016 | 1 | -2 | -1 | 59 | 25 | 6 | 2 | 92 | -109 | -17 |
| 2016-2017 | 0 | -4 | -4 | 60 | 2 | 14 | 2 | 78 | -116 | -38 |
| 2017-2018 | 1 | -2 | -1 | 92 | 25 | 3 | 0 | 120 | -88 | 32 |
| Average | 1 | -2 | -1 | 74 | 21 | 5 | 2 | 102 | -96 | 6 |









MBR0065 Page 1 of 1 8/27/2018 9:28:07AM